



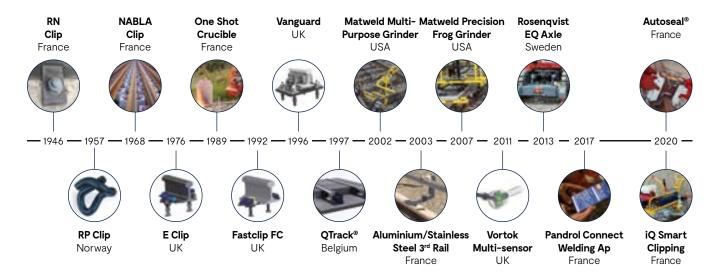
Partners in Excellence

Pandrol defines the industry standard across rail fastening systems and aluminothermic welding. We've created rail infrastructure in more than 100 countries with our products and services extending to designing, developing and manufacturing equipment to make constructing and maintaining railways more efficient. That means we've experienced just about every situation, problem, question and solution before.

Our Story

Part of the Delachaux Group, Pandrol is a business founded on a passion for innovation, and our unique heritage is still at the heart of how we do business today. Over 100 years of product development, engineering know-how, acquisitions and growth has enabled us to become a world leader and global employer with over 1700 team members across 40 locations.

In 2017, all the businesses within the rail division of the Delachaux Group were united under the single brand of Pandrol, including Railtech - specialist in welding equipment and electrification solutions - , Vortok - specialist in rail equipment - , Pandrol CDM Track, Rosenqvist Rail, Matweld, RSS and fastenings systems solution company Pandrol.



A complete end-to-end-service

We are technicians, engineers, developers and designers who solve customers' complex problems using our unique history of innovation and an endless pursuit of new thinking. We support our customers at every stage of the process, from design and installation right through to operation, monitoring and maintenance.

Contents

1 / Protective Worker Equipment

Personal protective equipments	5
Safety barrier	5
Track Welding Tent	5

2 / Clipping Equipment

Clip Driver battery powered CD100 B	7
Clip Driver CD200 IQ	7

3 / Cutting Equipment

Rail saw HC355 / HC406 / HC305	9
Cutting disc Pandrol Alox Pandrol Zirconia	10

4 / Welding Adjustment Equipment

Alignement beam BA240	13
A-frame CR 57 / CR 61	13
Straight Edge	14
Rail stressor TR75	15

5 / Preheating Equipment and Welding Consumables

Battery preheater HFP	17
Preheater GP40	17
Pandrol Connect	17
Ignition system Startwel®	18
Welding process PLA / PLR	18
Welding process SRG / SRG-N	19
Welding process APR	19
Welding HWR	19

6 / Shearing Equipment

Compact-Shear B-M-VIR	21
Bi-bloc shears EGH1 / EGH2 / EGH2 RAG	22
Monobloc electric shear EME1	23
Hand pump shear EPM2	23
Blades for shearing machines	24
Accessories for shearing	24

7 / Grinding Equipment

Alpha Grinder	27
Light profile grinder RPLE	28
Rail cleaner DR40	28
Flexible shaft grinder MFB-MFR	29
Wired & Battery-Powered Handheld Grinders	30
Grinding discs and stones	30

8 / Trollies

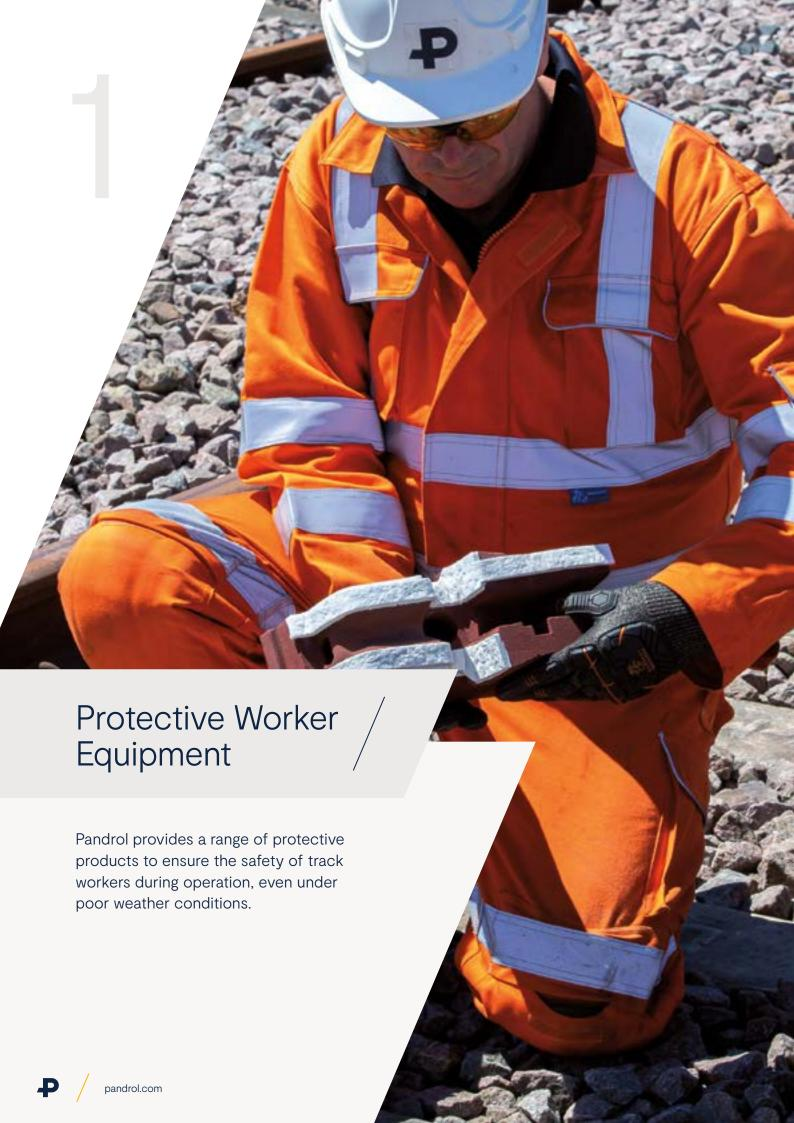
Trolley PLO1 / PLO15	33
Power carrier HP 500	33

9 / Power Units

Electric power unit GEE500 / GEE500 B	35
Battery accessories	35

10 / Services and Maintenance

Track Control Solutions	37
Condition Monitoring	37
Pandrol Training Academy	38
After-sales	38



Personal protective equipments

Adapted clothing and protective accessories, essential for working safely on-track.













Technical Specification	
Description	Metallic frame with spring effect, internal lining in leather, up part in leather RHT double thickness, strap under the tread
Item number	TSV00008

Welder gloves, 5 fingers in leather full grain sleeve 150 mm

Welder Overall in leather, one part, fixation and strap riveted, dimensions 90 x 70 cm

TSV00005

Glasses for welding and grinding, mask type, tinted optical (tint 7) switchable on white optical

48802004

Umbrella white PVC, square, dimensions 1,83 x 1,83 m

TSV00012

Safety barrier

The Pandrol Safety Barrier is designed for worker protection and is widely used in many countries including the UK, Germany, Australia, Belgium, Sweden and Norway. The barrier provides an effective safe zone for track workers (Green zone in the UK) and fits virtually all rail types internationally.

ADVANTAGES:

- Cost savings
- Improved track safety
- Quick & easy to Install
- All components are fully re-usable



Track Welding Tent

Aluminothermic welding on track can often be complicated in harsh weather conditions such as rain and wind. The RW25 Track Welding Tent provides essential protection to ensure that high-quality welds can still be achieved.

- Ensures high quality welds during wind, rain, and snow
- Approved by the SNCF, with wind withstand up to 70 km/h
- One welder can quickly assemble and disassemble
- Significantly reduces track downtime

Technical Specification	
Description Track welding tent	
Item number	TSV00010
Material	PVC
Dimensions	2600 x 2600 x 2100 (height) mm
Weight	23 kg





Clipping Equipment

Clip Driver battery powered CD100 B

This versatile small clipping tool is perfect for clipping and declipping Pandrol Fastclips. Ergonomically designed and battery powered, CD100 B is ideal for smaller clipping and declipping applications.

It has its own power supply and a weight bearing wheel that runs along the rail to prevent back injuries among operatives. Designed with a quick connect interface, the patented CD100 B comes in three modules: the power pack, the clipping tool and the declipping tool. It can be coupled quickly and easily to other tools and can lift sleepers up to 10 mm if required.

Thermic version available.

ADVANTAGES:

- Easy to use
- Clips up to 10 sleepers per minute
- · Can be transported in a car or pickup
- Small and portable tool that well suited to maintenance teams

3 modular units consisting of:

Technical Specification				
Unit	Power Unit	Clipping Tool Unclipping Tool		
Capacity	-	10 sleepers / min		
Weight	18.5 kg	23 kg	25 kg	
Length	480 mm	580 mm	560 mm	



Clipping Equipment

Clip Driver CD200 IQ

Clip Driver CD200 IQ is the first machine in our new IQ series with intelligent control systems that streamline operations, whilst providing information on clips installed and operating hours.

CD200 IQ is modular built to enable it to be easily lifted on and off track. It is simple to change between the two tools for Fastclip and e-clip with the mechanical and hydraulic quick connections.

The CD200 IQ has the patented built-in sleeper lift function enabling a lift nof low lying sleepers up to 50 mm. A fail-safe mechanical parking brake is available as an option.

Technical Specification			
Up to 20 sleepers / min (Fastclips) Up to 10 sleepers / min (e-clip)			
108 kg			
50 kg			
100 kg			
117 kg			
1 050 mm			
2 100 mm			
1 980 mm			





Rail Saw

HC355 / HC406 / HC305

The Pandrol Rail Saw ensures fast and accurate cutting of rails of all profiles and grades. The ergonomic design of the rail clamp prevents physical stress.

The machine is equipped with a safety device that prevents sawing operation without the support arm. The device fixing, reversible on the support arm, enables the saw to be positioned on the inside or the outside of the track without dismantling the tightening jaw. The cutting guide helps to ensure the support arm jaw is placed in exactly the right position for cutting.



- High-quality cutting thanks to the support arm
- A range of safety features to protect operators
- Powerful engine and high power transmission rate make it fast and efficient
- Setting up the saw is quick and easy
- The Pandrol Rail Saw is available in different versions depending on the type of rail and the preferred size of cutting

Technical Specificati	on			
Description	HC355 Vignole 3 Position	HC355 Universal 3 Position	HC406 Universal 3 Position	HC305 Universal 3 Position
Description	Arm - Gas	Arm - Gas	Arm - Gas	Arm - Gas
Item number	14221031	14221032	14221034	14221030
Saw engine	Husqvarna K1270	Husqvarna K1270	Husqvarna K1270	Husqvarna K1270
Energy	2 strokes gas engine	2 strokes gas engine	2 strokes gas engine	2 strokes gas engine
Power	5,8 kW at 10 000 rpm	5,8 kW at 10 000 rpm	5,8 kW at 10 000 rpm	5,8 kW at 10 000 rpm
Support arm	Vignole	Universal	Vignole	Universal
Disc size	355 mm / 14" / bore 25.4 mm	355 mm / 14" / bore 25.4 mm	406 mm / 16" / bore 25.4 mm	305 mm / 12" / bore 22.2 mm
Total weight saw (+ arm)	21 (+8) kg	21 (+10) kg	21 (+10) kg	21 (+10) kg
Rail type				
Vignole	Yes	Yes	Yes	Yes
Grooved rail	-	Up to 150 mm (total width)	Up to 150 mm (total width)	Up to 150 mm (total width)
Tramway rail	-	Up to 150 mm (total width)	Up to 150 mm (total width)	Up to 150 mm (total width)
HEB 140/160	-	Yes	Yes	Yes

Rail support	arm (not sold :	separately - to	be paired wit	h HC355 or HC	406 engines)	
Description	Support arm 2.5 vignole	Support arm 2.5 for track rail	Support arm 2.5 for guiding rail	Support arm 2.5 universal	Support Arm 2.5 for MRS	Support Arm 2.5 for burbach
Item number	24221002	24221040	24221041	24221044	24221087	24221090
Weight	8 kg	10 kg	10 kg	10 kg	10 kg	10 kg
Rail type						
Vignole	Yes	-	-	Yes	-	-
Grooved rail	-	-	-	Up to 150 mm (total width)	-	-
Tramway rail	-	-	-	Up to 150 mm (total width)	-	-
Guiding rail	-	-	Yes	-	-	-
Track rail "I"	-	Yes	-	-	-	-
Crane rail	-	-	-	-	-	Yes
MRS	-	-	-	-	Yes	-
HEB 140/160	-		-	Yes	-	-



Cutting discs

Pandrol Alox Pandrol Zirconia

The Pandrol Alox cutting disc is a widely-used, well-proven product suitable for all applications.

The Pandrol Zirconia allows more cuts per disc and is both easy and comfortable to use.



ADVANTAGES:

Alox:

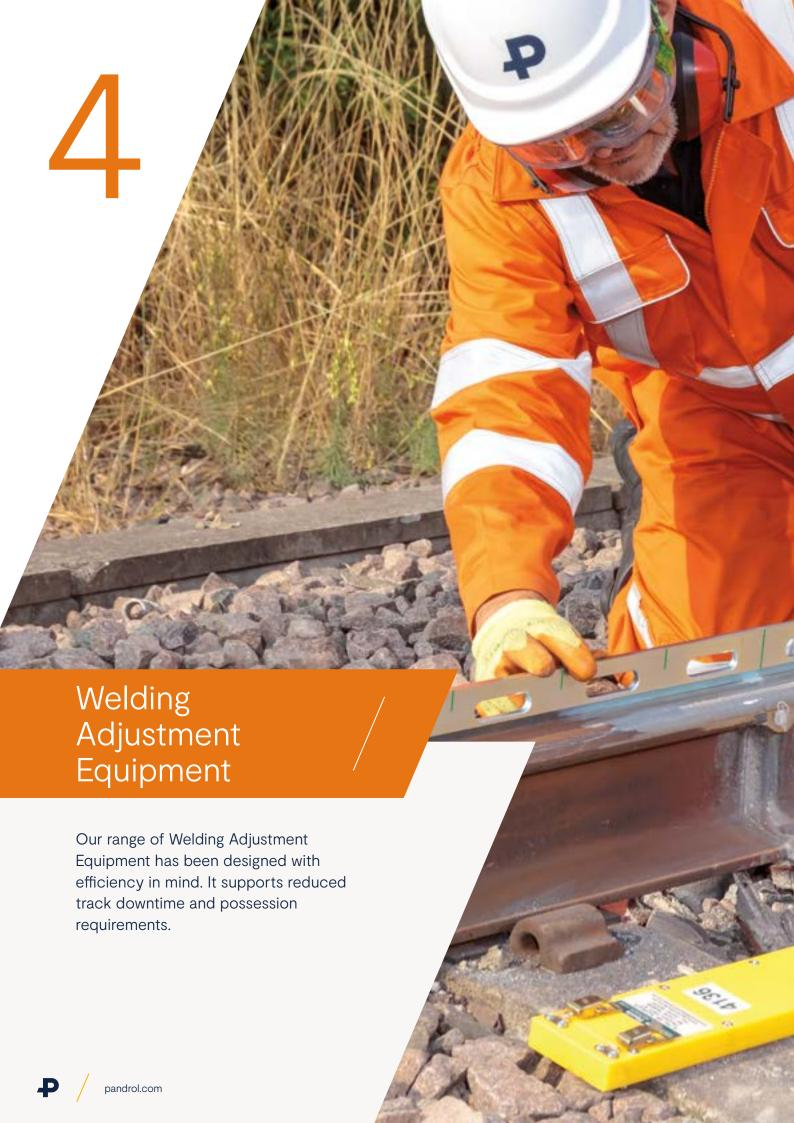
- Comfortable to use
- Enables operators to complete one to two welds before changing the disc

Zirconia:

- Longer lifetime reduces waste and environmental impact
- More efficient; less time is spent changing discs

Technical Specificat	ion			
Description	Pandrol Alox	Pandrol Zirconia	Pandrol 305	Pandrol Alox
Specification	A24Q	ZA24Q	A24Q	A24Q
Material	Aluminium oxide	Zirconia	Aluminium oxyde	Aluminium oxide
Pack quantity	10	10	10	10
Cutting confort	***	****	***	***
Disc life	***	***	***	***
Dimensions	356 x 4x25,4 mm	356 x 4 x 25,4 mm	305 x 4 x 22,2 mm	406 x 4 x 25,4 mm
Item number	47901041	47901044	47901028	47901042
Compatible cutting machine	HC355 VIGNOLE 3 Position Arm - Gas (14221031) HC355 UNIVERSAL 3 Position Arm - Gas (14221032) HC355 VIGNOLE Spring Arm - Gas (14221035)	HC355 VIGNOLE 3 Position Arm - Gas (14221031) HC355 UNIVERSAL 3 Position Arm - Gas (14221032) HC355 VIGNOLE Spring Arm - Gas (14221035)	HC305 UNIVERSAL 3 Position Arm - Gas (14221030)	HC406 UNIVERSAL 3 Position Arm – Gas (14221034)





Alignment Beam

BA240

Pandrol's Alignment Beams ensure accurate aligning of free rails prior to aluminothermic welding.

ADVANTAGES:

- Easy to use
- For all types of rail
- Heavy duty construction
- Allows independent adjustment
- Ensures accurate positioning

ACCESSORIES:

- Detwisting system
- Support foot
- Pair of rail jacks
- Aluminium frame with 4 clamps



Technical Specification				
Description	BA240			
Item number	11131009			
Weight	60 kg			
Dimensions	2 630 x 800 x 270 mm			

A Frame Rail Aligner

CR 57 / CR 61

The A Frame Rail Aligner delivers precision positioning of the rails prior to aluminothermic welding. Pandrol's A Frame range is designed for easy lifting, carrying, and operation. The aligner jaws can be modified to a wide range of global rail types.

- Suitable for all kinds of rail
- Heavy duty construction
- Lightweight alloy
- Ensures accurate alignment
- Guarantees the welding geometry

Technical Spec	ification			
Description	CR61 Universal	CR57 Grooved rail	CR57 Crane rail	CR57 Fastclip®
Item number	11111002	11111003	11111004	11111006
Rail type	Vignol rails	Grooved and Tramway rails	Crane rails	Vignol rails
Spread (distance between feet)	570 mm	570 mm	570 mm	570 mm
Width	160 mm	160 mm	160 mm	160 mm
Height	600 mm	600 mm	600 mm	600 mm
Weight	18 kg	18 kg	18 kg	18 kg



Alignment

Straight Edge

Our straight edges enable the welder to properly crown the rail ends to the desired height with ease. Flat or adjustable straight edges are essential tools, used before casting aluminothermic welds.



ADVANTAGES:

Straight edges

- Laser-engraved graduation
- Traited steel
- Ergonomic handle

Magnetic straight edge

- Lightweight
- Maximum stability
- Adjustable height knobs


Technical Specifi	cation					
Description	1,0 m magnetic straight edge with adjustable stands calibrated - RAP1000	1,0 m steel straight edge, calibrated - RP1000	1.0 m bevelled edge 1,0 m, large handle, calibrated - Bevelled- Edge 1000	1,0 m bevelled straight edge, calibrated - RB1000	0,5 m bevelled straight edge, calibrated - RB500	0,7 m bevelled straight edge, alibrated - RB700
Item number	19123022	19123024	19123014	19123020	19123021	19123023
Protective case	Included	Included	Included	Included	Included	Included
Length	1,00 m	1,00 m	1,00 m	1,00 m	0,50 m	0,70 m
Protective case	PEHD case (42005001)	Soft case (29123012)	-	-	-	-

Rail Stressor

TR75

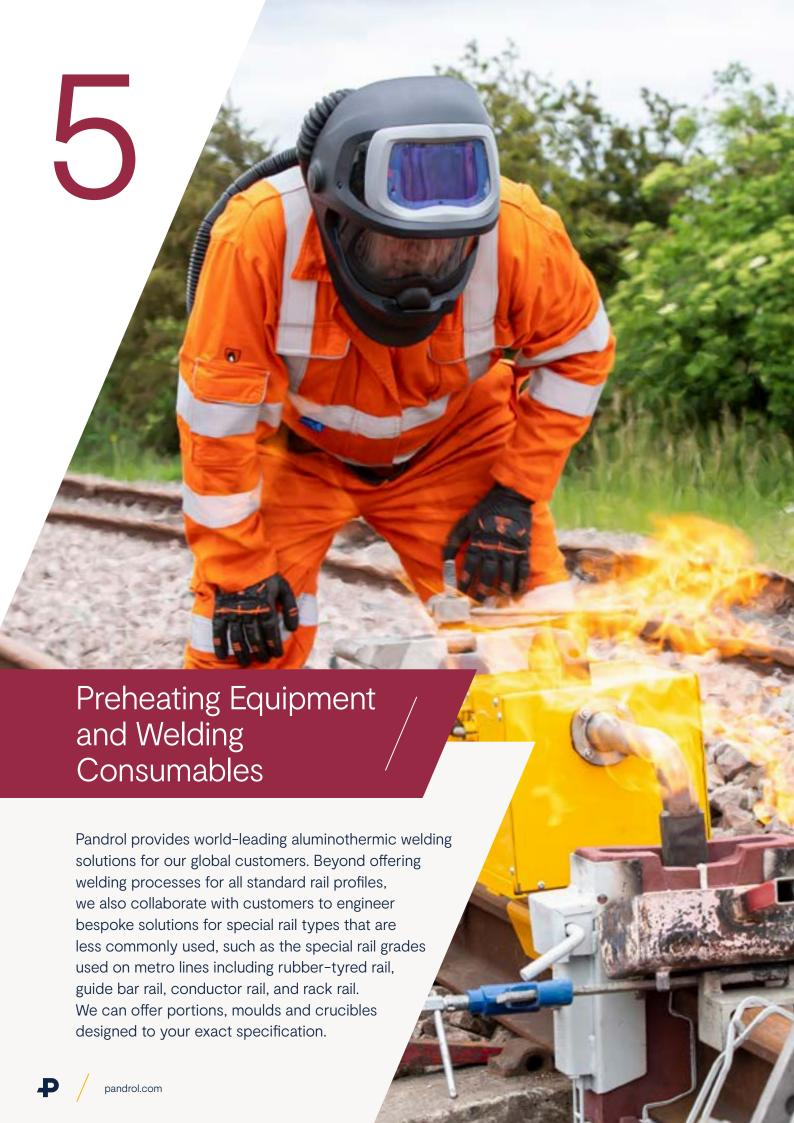
The Rail Stressor TR75 has been designed for the stress relief or replacement of continuous welded rails (CWRs). It is used during maintenance works to stretch long welded rails before aluminothermic welding and to secure the tensioned rail while cutting. It is capable of joining and maintaining a constant gap between the two rail ends.

Fitted with a hydraulic power unit and an integrated hand pump, the Rail Stressor TR75 is flexible enough for use in any rail setting, including tunnels and urban areas. It has gained SNCF homologation.



- Possible to be set up under the rail without obstructing the rolling surface
- Equipment can also be installed more quickly
- Designed for ease of use
- Only two people needed to install and operate the Rail Stressor

Technical Specification	
Description	TR75 Rail stressor with ball connectors
Item number	21121021
Traction force	700 kN
Pushing force	400 kN
Hydraulic ram stroke	380 mm
Total weight	270 kg
Accessories	
Hydraulic hand pump	21121062
Hydraulic petrol unit 580 bar	21121062 21121020
Hydraulic petrol unit 580 bar	21121020
Hydraulic petrol unit 580 bar Set of hoses	21121020 21121043
Hydraulic petrol unit 580 bar Set of hoses Pressure release tool	21121020 21121043 11121010
Hydraulic petrol unit 580 bar Set of hoses Pressure release tool Set of tie rodes - length 1.20 m	21121020 21121043 11121010 11121003



Battery High Flow Preheater

HFP

The High Flow Preheater has been designed as a universal preheating system, able to replace all current preheating equipment. It brings the best compromise between all technologies and has been automated for easier and more reliable operations.

ADVANTAGES:

- Lightweight and compact design
- Reduces weld-defect rate
- Generates significant cost savings
- Automation & Pre-set timing

Technical Specification				
Description	HFP 36V for	HFP 36V for	HFP 36V for	HFP 36V for
	Vignole rail	Groove Rail	Vignole rail	Groove Rail
Item number	S000A473 S000B473 SC00A473 SC00B473			
Battery	2 x 18 Volts			
Charger included	No	No	Yes	Yes
Weight	19 kg			
Dimensions	750 x 305 x 295 mm			



Turbine preheating unit

GP40

Equipped with a combustion engine or electrical motor which powers air compressor, the preheating unit GP40 ensures a good air-carburant mixture to guarantee preheating of the end of the rail.

ADVANTAGES:

- Sufficient Power for a speedy preheating
- Simple combustion adjustment for maximum efficiency
- Compact and light weight

Technical Specification				
Description	GP 40 TE	GP 40 TP		
Item number	11211020	11211019		
Engine	Petrol	Propane Gas		
Electrical Power	2,94 kW (4 CV) at 3.600 rpm	2,94 kW (4 CV) at 3.600 rpm		
Petrol Tank	2,0 litres	2,0 litres		
Weight	50 kg	45 kg		
Dimensions	675 x 380 x 490 mm	675 x 380 x 490 mm		



Pandrol Connect

Pandrol Connect is a mobile app designed to support aluminothermic welders through the weld process, capture live data about the weld, save time and improve the traceability of welds for contractors and rail network operators. Access weld information on site even without internet access.

- Full traceability of welding
- Saves time for all users and drastically cuts down paperwork
- QR Code integration
- Welding instructions included
- Available now for Android and IOS devices



Ignition System

Startwel®

The Startwel® Ignition System allows the welder to easily ignite the weld charge to initiate the pour process of the Pandrol aluminothermic weld, replacing the traditional "sparkler" igniter design.

ADVANTAGES:

- Non-hazardous classification for transport
- Consistent ignition point
- Long-lasting lithium-ion battery

STARTWEL® IGNITION KIT: 82632508

Included in the kit		
82632506	1 empty Startwel® Suitcase	
82632509	32509 1 Starter Handle	
82632504 1 14.4V battery		
82632505 1 Battery Charger		
82632502 1 Box of 100 Starters		



Vignole rail welding

PLA / PLR

Pandrol offers market-leading solutions for the aluminothermic welding of vignole rail. This flat-bottomed, slim-webbed rail is commonly used on mainline and high speed tracks around Europe. Our vignole rail welding processes equip the user to perform new welds as well as wide-gap and head-wash repairs.

PLA

Pandrol's PLA process is one of the world's most cutting-edge aluminothermic welding approaches. It has been optimised from every technical perspective to minimise both the time requirement and defect rate, whilst delivering consistently excellent results.

PLF

The process is renowned for offering a high performing, safe, and simple solution to welding. All TGV lines in France have been welded using the PLR process and the world speed record on a high-speed line (574.8 km/h) was recorded on a track welded using PLR.



ADVANTAGES:

PLA:

- Track downtime minimised thanks to the faster process
- Consistently high-quality welds are produced, with a <0.5% defect rate

PLR:

- Low risk of defects needing repairs, meaning track downtime is minimised
- Consistent high-quality results that are simple to achieve
- The use of air-induced preheating is highly practical and reliable, requiring no adjustment and no oxygen tanks

Grooved rail welding

SRG / SRG-N

SRG is Pandrol's standard welding process for grooved rail and has been optimised to deliver consistently excellent results. An advanced version of this process is also available, the SRG-N process.

ADVANTAGES:

SRG

- Track downtime minimised thanks to the faster process
- Consistently high-quality welds produced, with a <0.5% defect rate

SRG-N

- Cost savings thanks to the standardisation of tools and preheating device between the PLR and SRGN processes
- New collar designed to improve performance on slow bending tests and to prevent cracks during cooling.
 It facilitates the installation of coating foams which improves the insulation of the track



Crane Rail Welding

APR

Pandrol's APR process sets the global standard for aluminothermic welding on crane rail. The process offers excellent results and has been designed specifically for environments including ports, dockland and warehouses.

ADVANTAGES:

- Process tailored to a variety of crane rail designs
- Standardised work steps, ergonomically designed process, and reciprocally compatible products, high quality welding results obtainable with relatively little training time
- New hardware design streamlines the installation of the moulds
- Several preheating options available that adapt to various site configurations



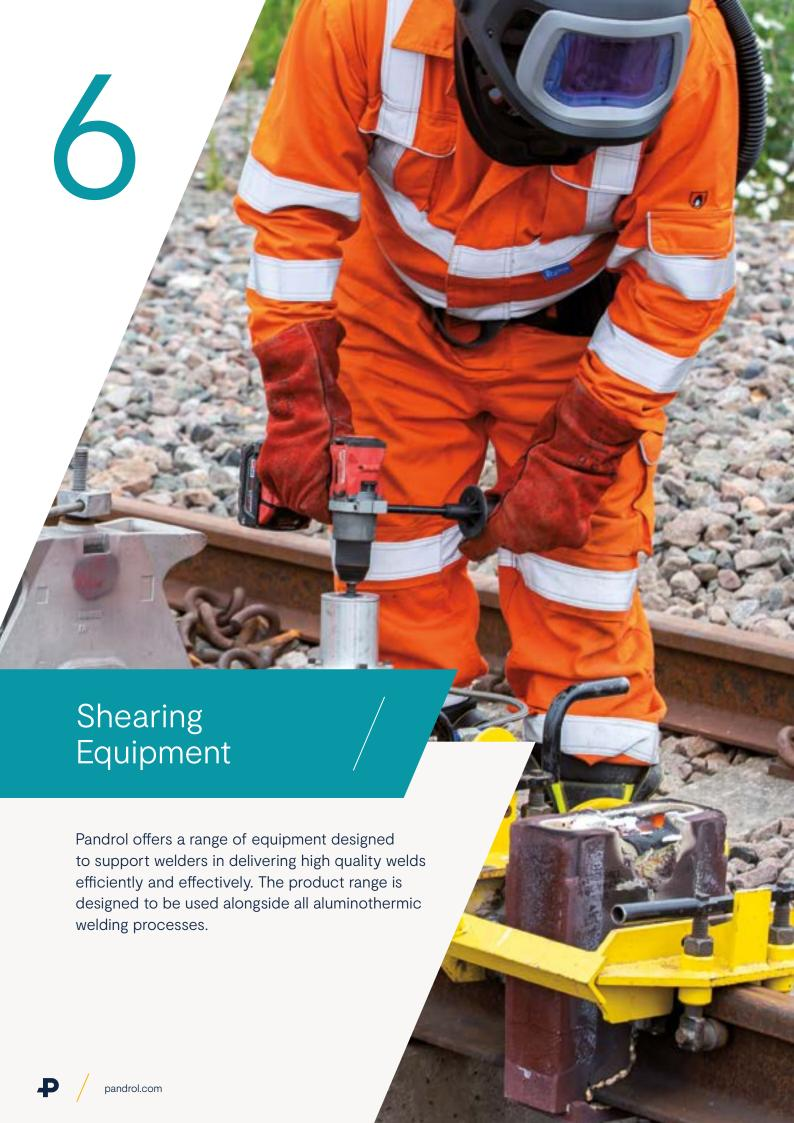
Head Wash Repair Rail Welding

HWR

Pandrol is a world leader in Head Wash Repair welding, which is a cost-effective and efficient solution to repairing railhead defects and significantly decreasing the maintenance cost of modern rail networks. It can also be used to repair flash butt welds, which often suffer from squats.

- Highly efficient compared to using plug rail
- Reducing the number of welds from two to one
- Available for all rail grades





Monobloc Battery-Operated Shear

Compact-Shear B-M-VIR

The Lightweight Battery-Operated Weld Shear is Pandrol's solution to zero-emission shearing, delivering consistently fast and excellent results. Operation is simple and effective, and the machine is designed to operate with the included battery-operated non-impacting drill.

ADVANTAGES:

- Makes track-work environments more environmentally friendly with zero emission
- Delivers high quality consistent results
- The lightweight design makes it easy for operators to safely lift on and off track



Technical Specification	
Description	Compact-Shear B-M-VIR
Item number	11334018
Application	For use in vignol rails, including switches and crossings - Inner Distance between cylinders = 328 mm
Shearing force	88 kN (8.8 tons)
Maximum hydraulic power	140 bar
Opening between blades	154 mm
Energy	Battery
Power	5.0 Ah
Dimensions	800 x 520 x 400 mm
Weight	45,3 kg
Blades	
Vignole	Type 32 (11335018) / Type 36 (11335019) / Type 40 (11335024) / Type 45 (11335022) / Type 48 (11335023)

Note: blades not included

Accessories

The powerful Milwaukee® drill is delivered together with the weld shear. It can be operated separately as a drill and is easily plugged with the shear. The separate case with accessories protects the drill during transport and includes two batteries with a charger.



Bi-Bloc Weld Shear

EGH1, EGH2, EGH2 RAG

The Bi-Bloc Weld Shear EGH1/EGH2/EGH2 RAG is a hydraulic rail shearing machine designed to shear off excess metal after aluminothermic welding of Vignole rails.

The shear is operated by a separate hydraulic unit, either with an electrical motor or a gas power engine, which makes it lighter than other shearing machines as the hydraulic unit is not mounted on top.



ADVANTAGES:

- With the shearing machine, there is no risk of damaging the rail
- The adjustable blades and guiding rollers result in much greater precision
- The powerful hydraulic unit significantly reduces grinding time, saving money and decreasing downtime

Technical Specification						
Description	Narrow Hydraulic Shearing machine		EGH2 Wide Hydraulic Shea Vignole	ring machine	EGH2 RAG Wide Hydraulic Shearing machine grooved rail	
Item number	11332001		11332002		11332006	
Application	Can be used in switc (use "L" shape blades		Specially designed for wide gap ATW process such as PLA68, WG68 and HWR – Head Wash Repair. Excluding switches and crossing		Excluding switches and crossing Use on Tramway rails with Head width (incl. groove) < 121 mm	
Shearing force	212 kN (21.5 tons)		212 kN (21.5 tons)		212 kN (21.5 tons)	
Maximum hydraulic power	250 bar		250 bar		250 bar	
Opening between blades	175 mm		175 mm		175 mm	
Energy	Hydraulic		Hydraulic		Hydraulic	
Dimensions	1020 x 315 x 270 mm		1000 x 450 x 480 mm		1000 x 450 x 480 mm	
Weight	43 kg		49 kg		49 kg	
Power unit						
Energy	Petrol	Electrical	Petrol	Electrical	Petrol	Electrical
Item number	19511007	19511014	19511007	19511014	19511007	19511014
Motor	Honda	Bosch	Honda	Bosch	Honda	Bosch
Power	4 kW at 3600 rpm	2600 W	4 kW at 3600 rpm	2600 W	4 kW at 3600 rpm	2600 W
Weight	39 kg	20 kg	39 kg	20 kg	39 kg	20 kg
Energy	740 x 440 x 420 mm	472 x 230 x 555 mm	740 x 440 x 420 mm	472 x 230 x 555 mm	740 x 440 x 420 mm	472 x 230 x 555 mm
Blades						
Vignole	Type 32 (11335018) Type 36 (11335019) Type 40 (11335024) Type 45 (11335022) Type 48 (11335023)					-
Grooved rail					1133	5030
Tramway rail			-		1133	5030

Note: blades not included

Monobloc Electrical Weld Shear

EME1

The Monobloc Electrical Weld Shear EME1 is an electrical rail shearing machine designed to shear off the red-hot metal remaining around the rail head after aluminothermic welding of Vignole rails, for narrow area.. During aluminothermic welding, a deadhead of excess metal remains above the rail head. This was traditionally removed manually with a hammer and chisel.

ADVANTAGES:

- Compact design
- Greater precision thanks to the adjustable blades and guiding rollers
- Efficient thanks to the powerful hydraulic unit



Weld Shear Hand-Pump

EPM2

The manual shearing machine with incorporated hydraulic pump EPM2 is used to cut red hot metal after an aluminothermic weld. chisel.

ADVANTAGE:

 Pandrol's range of hydraulic hand pump shearing machines deliver a consistently safe and precise shearing of the excess weld



Technical Specification						
Description	EME1 Narrow Integral Unit Electrical Shearing machine	EPM2 Wide Hydraulic Shearing machine				
Item number	11334010	11334004				
Application	For use in vignol rails, including switches and crossings Inner Distance between cylinders = 210 mm	Specially designed for wide gap ATW process such as PLA68, WG68 and HWR (Head Wash Repair). Excluding switches and crossings				
Shearing force	212 kN (21.5 tons)	212 kN (21.5 tons)				
Maximum hydraulic power	250 bar	250 bar				
Opening between blades	175 mm	175 mm				
Energy	Electrical	Manual				
Power	2600 W (50 Hz)	-				
Dimensions	1200 x 470 x 450 mm	1200 x 490 x 500 mm				
Weight	55 kg	63 kg				
Blades						
Vignole	Vignole Type 32 (11335018) / Type 36 (11335019) / Type 40 (11335024) / Type 45 (11335022) / Type 48 (11335023)					

Note: blades not included

\rightarrow

Blades for shearing machines

Shear blades

Our range of robust and long lifetime blades ensure a optimum shearing for your weldings.




Technical Specific						
Description	Type 32 for Vignole rail	Type 36 for Vignole	Type 40 for Vignole	Type 45 for Vignole	Type 48 for Vignole rail	Grooved rails
Item number	11335018	11335019	11335024	11335022	11335023	11335030
Compatible hearing machine	EME1 (11334010) / E	near B-M-VIR (11334018)	EGH2 RAG (11332006)			
Width of rail head	58 mm < I	59 mm < l < 62 mm	63 mm < l < 66 mm	67 mm < l < 71 mm	72 < I < 76 mm	
Rail profile						
Vignole	30 E1 36 E1 36 E2	46 E2 or 33 E1 55 E1	45 E3 46 E1 46 E4 JIS50 50 U6 50 E5 52 E1 50 E6A2 JIS60 50 E6A1	50 E4 54 E2 54 E3 54 E1	50 E2 60 E1 R65 60 E1 50 E2T1 A74	-
Grooved rail / Tramway rail	-	-	-	-	-	60R1 / 35G / 55G1 / NP4A / 55G2

Accessories for shearing

Pandrol offers a complete range of accessories to realise your weldings.

Technical Specification						
Description	Hot Cutter without handle	Risers cutter without handle	Handle for hot and risers cutters	Mallet with fiber handle		
Item number	33910001	33910002	39980001	48401109		







Mobile grinder

Alpha Grinder

Pandrol's Alpha Grinder extends the life of the track by grinding the complete profile in one operation, delivering the ergonomic design and precision efficiencies that Pandrol is renowned for.



ADVANTAGES:

- Faster correction of track abnormalities
- Fuel-efficient 4-stroke engine delivers environmental efficiency
- Light weight with smooth operation
- Can be used to eliminate the corrugation effect

Technical Specification	
Description	Alpha grinder
Item number	AGRIN001
Steps	Head profile grinding
Disc size (not included)	Ø150
Dimensions	1620 x 670 x 910 mm
Energy	Gasoline
Power	5.1 kW at 3600 rpm
Weight	97 kg
Grinding stone (not included)	
Item number	47901011
Rail type	
Vignol	Yes

Note: grinding stone not included

\rightarrow

Light Profile Grinder

RPLE

The Light Profile Grinder is a precision grinder used to complete the final stages of profile grinding on the rail head after aluminothermic or flash-butt welding. It has been specifically designed to allow very accurate adjustments, so that the whole rail head top can be perfectly restored in a single operation.

ADVANTAGES:


• Light weight and compact size make it easy to move and use

• It is safe to use the machine, with an emergency stop button equipped

Electric Engine makes it environmentally friendly

Technical Specification					
Description	RPLE Light Profile Grinder				
Item number	14352007				
Steps	Head profile grinding				
Disc size (not included)	Ø115				
Dimensions	1360 x 455 x 800 mm				
Energy	Electrical				
Power	2600 W (50 Hz)				
Weight	35 kg				
Grinding stone (not included)					
Item number	47901006				
Rail type					
Vignol	Yes				

Note: grinding stone not included



Rail Cleaner

DR40

The Rail Cleaner DR40 is used after rail replacement to ensure the rail is rust-free. The cleaning machine brushes the top of the rail head, removing oxidation and ensuring a good friction contact between the railway vehicle wheels and the rail surface.

ADVANTAGES:

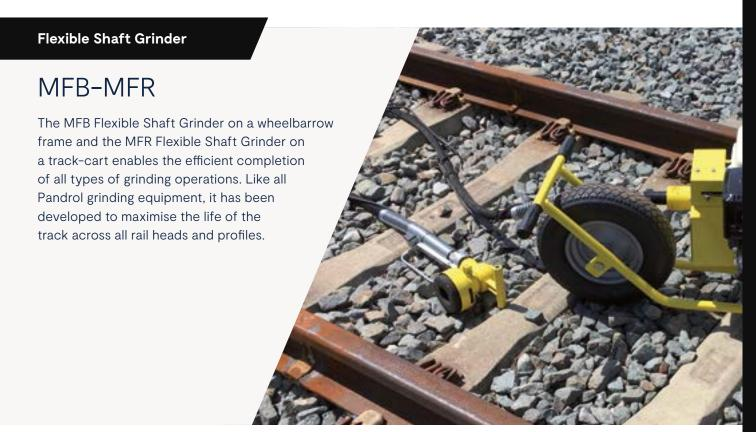
• Light weight for less operator needed

• Powerful engine and efficient brush design to make it efficient

Technical Specification	
Description	DR40 Rail cleaner
Item number	14391003
Steps	Rust removal on top of the rail after rail replacement
Disc size (not included)	Ø120
Dimensions	1020 x 430 x 600 mm
Energy	Petrol
Power	4.1 kW at 3600 rpm
Weight	41 kg
Brush (not included)	
Item number	47902003
Rail type	
Vignol	Yes

Note: brush not included





- Powerful engine makes it ideal for heavy-duty grinding work
- Possible to be used for every kind of maintenance grinding work with its appropriate quick coupling tool
- The integrated clutch prevents the engine breaking down

Technical Specification							
Description	MFB Grinding ur	nit shaft wheelbar	row type and rem	ote control / MFR	shaft track-cart typ	e and remote cont	rol
Item number	14321013 / 1432	1108					
Energy	Petrol						
Rotation speed	4 800 rpm						
Dimensions	950 x 600 x 740	mm					
Weight	57 kg						
Set up							
Steps	Head rail resurfa	cing and reprofilir	ng	Groove grinding	Shearing	Riser cutting	Polishing
Set up	Profile grinding setup Ø90	Profile grinding setup Ø115	Profile grinding setup Ø150	Basic setup Ø203	Basic setup Ø230	Basic setup Ø230	Basic setup Ø 165
Item part number set up	14343014	14343015	14343016	14344001	14344004	14344004	14344007
Wheel / Disc	Wheel Ø90 x 40 x 50	Wheel Ø115 x 50 x 50	Wheel Ø150 x 40 x 50	Wheel Ø203 x 20 x 18	Wheel Ø230 x 10 x 22.2	Wheel Ø230 x 3.2 x 22.2	Flap wheel Ø 165 x 50
Item part number wheel / disc	47901005	47901006	47901009	47901032	47901021	47901025	47902004
Rail type							
Vignol				Yes			
Grooved - Tramway rails		Yes					
Track rail "I"	Yes						
Crane rail - Burbach				Yes			
MRS				Yes			

Handheld Grinders

Wired & Battery-Powered Handheld Grinders

Pandrol's extensive range of wired and battery-powered handheld grinders are designed to support the welder with all track grinding and finishing work.



Technical Spe	cification						
Description	Tangential Straight Grinder Ø175	Battery operated Cup-stone angle Grinder Ø115	Cup-stone angle grinder Ø90	Cup-stone angle grinder Ø108	Cup-stone angle grinder Ø115	Angle Grinder Ø230	Groove Straight grinder Ø203
Item number	14312028	14312024	14312003	14312004	14312003	48402030	14312023
Steps	Rough and Finishing grinding	Finishing grinding	Head profile ro	ough and finishin	g grinding	Cutting of the aluminothermic risers and deburring	Groove cleaning
Disc size	Ø175	Ø115	Ø90	Ø108	Ø115	Ø230	Ø203
Dimensions	900 x 323 x 311 mm	630 x 120 x 165 mm	58	80 x 150 x 140 m	ım	510 x 190 x 140 mm	900 x 323 x 311 mm
Energy	Electrical	Battery		Electrical		Electrical	Electrical
Power	2600 W (50 Hz)	2400 W (50 Hz)		2600 W (50 Hz)		2600 W (50 Hz)	2600 W (50 Hz)
Weight	10 kg	7,5 kg		7 kg		5,6 kg	10,5 kg
Grinding discs	and stones (not inc	luded)					
Item number	47901037	47901006	47901005	-	47901006	47901021	47901032
Rail type							
Vignol	Yes	Yes		Yes		Yes	-
Grooved rail	-	Except the groove	E	xcept the groov	/e	Except the groove	Only the groove
Tramway rail	-	Except the groove	Except the groove		Except the groove	Only the groove	
Guiding rail	-	Yes	Yes		Yes	-	
Trail rail "I"	-	Yes	Yes		Yes	-	
Crane rail	-	Yes		Yes		Yes	-
MRS	-	Yes		Yes		Yes	-

Grinding discs and stones



Technical Speci	Technical Specification							
Description	Angled cutting disc	Angled cutting disc	Flat disc	Flap wheel	Metallic brush	Tangentiel wheel		
Item number	11335018	47901021	47901025	47902004	47902003	47901037		
Dimensions (diam ext/épais)	Ø 230 x 10 mm	Ø 230 x 4 mm	Ø 230 x 3 mm	Ø 165 x 50 mm	Ø 120 mm	Ø 175 x 25 mm		
Nut	Bore 22.2 mm	Bore 22.2 mm	Bore 22.2 mm	Bore 15.85 mm	Bore 22.2 mm	Bore 20 mm		
Pack quantity	1	1	1	1	1	1		
Machine	Angle hand grinder Ø230 (grind) (48402030)	Angle hand grinder Ø230 (cut) (48402030)	MFB / MFR (set up 14344004)	MFB / MFR (set up 14344007) / MFB / MFR (set up 14344004)	DR40 (14391003)	Tangential hand grinder Ø175 (14312028)		

Technical Spec	ification				
Description	Grinding stone	Grinding stone	Grinding stone	Grinding stone	Grinding stone with round edge
Item number	47901005	47901006	47901009	47901011	47901032
Dimensions (diam ext/int/ thick)	Ø 90 x 40 x 50 mm	Ø 115 x 50 x 50 mm	Ø 150 x 40 x 50 mm	Ø 150 x 72 x 55.2 mm	Ø 203 x 20 x 18 mm
Nut	Bore 15.85 mm	Bore 15.85 mm	Bore 15.85 mm	4 x M8	-
Pack quantity	1	1	1	1	1
Machine	Profile hand grinder Ø90 (14312019)	Profile hand grinder Ø115 (14312018) / RPLE (14352007) / Battery profile hand grinder (14312024)	MFB / MFR (set up 14343016)	Alpha grinder (AGRIN001)	Straight Grinder Ø203 (14312023)





Welders Trolley

PLO1 / PLO1.5

A simple and light weight trolley 1 ton load capacity with safety locking device. 1.5 tons loading capacity is specially designed for welding operations on tracks.

ADVANTAGES:

PLO1:

 Very useful to transport any kind of material on the track especially on aluminothermic welding site

- Safety manual break device
- Reversible push handle

- Big loading tray to ensure easy transportation of welding equipment's and consumables
- Strong steel frame
- Hot temperatures proof
- Safety manual break device

Technical Speci	fication	
Description	PLO1	PLO1.5
Item number	12111014	12111020
Maximum load	1000 kg	1500 kg
Track gauge	1435 mm	1435 mm
Dimensions	1670 x 850 x 320 mm	1910 x 1090 x 360 mm
Weight	43 kg	70 kg



Power Carriers

HP 500

Pandrol's HP transporters are Power Carriers designed to save time and labour on tracks and worksites.

- Safe and easy to operate
- Ideal to move heavy items
- Ideal to help reduce work-related injuries
- Robust and efficient

Technical Specification	
Description	HP 500
Item number	TME00005
Engine	HONDA GX160 - 4 stroke single cylinder air-cooled - OHV
Maximum Power	4 kW at 3.600 rpm
Tilt mechanism	Manual
Speed	0 to 4.3 Km/h
Reverse speed	0 to 3.6 Km/h
Fuel tank capacity	3.6
Oil tank capacity	0.6
Continuous operating hours	2.4 h without refueling





Electric Power Unit

GEE500 / GEE500 B

Pandrol's Electric Power Unit GEE500 is a suitable portable power unit to use all kind of electrical machineries and tools to ensure tracks works.

ADVANTAGES:

Safety device

OHV engine

Easy to move

Technical Specifica	ation	
Description	GEE 500	GEE 500 B
Item number	29411003	19411002
Support	Frame	Wheelbarrow
Dimensions	720 x 560 x 490 mm	1110 x 650 x 750 mm
Weight	56 kg	80 kg
Motor		
Engine	Petrol 4 Stroke	
Power	6.6 kW at 3 600 rpm	
Fuel consumption	313 g/kW.h	
Alternator		
Voltage	230 Volts – 50 Hz single	e phase
Power	4 kW - 5 kVA	
Autonomy	3.2 hours	



Battery accessories





Technical Specification		
Description	Battery LiHD 18V 8,0Ah	Charger high capacity ASC Ultra
Item number	48402027	48402033
Battery pack voltage	18 V	-
Battery pack capacity	8 Ah	-
Battery voltage	-	14.4 - 36 V
Mains frequency	-	50 - 60 Hz
Max. charging current	-	6.5 A
Charging time for 18 V/4.0 Ah	-	37 min
Charging time for 18 V/8.0 Ah	-	74 min
Weight	980 g	1150 g
Compatible with	EMB1 (11334014) / EMB2 (Cup Stone Angle Grinder	



ADVANTAGES:

Battery LiHD 18V 8,0Ah

- LiHD battery packs for ultimate performance and extremely long application with minimal temperature generation
- Ultra M technology: Intelligent battery management for long-lasting battery packs
- Patented "AIR COOLED" charging technology
- Permanent Electronic Single Cell Protection (ESCP) when charging, for particularly long life
- Processor-controlled charge and discharge management
- Capacity display with almost no self-discharge

Charger high capacity ASC Ultra

- Patented "AIR COOLED" charging technology: battery pack cooling during charging for significantly reduced charging times
- High charging current for fast charging of the battery packs
- Very low stand-by input power
- Processor-controlled charging management for gentle charging and maximum number of charging cycles



Track Control Solutions

Evolution of railway traffic, increasingly shorter maintenance times, prioritization of safety; now is the time to move towards predictive maintenance!

Pandrol have partnered with customers for over 30 years, specialising in Track Control Solutions for railways infrastructures. We provide a full range of solutions, and digital tools – from manual to motorized equipment for ultrasonic testing, geometry of the track, overhead line, structure clearance, etc.



Condition Monitoring

Pandrol has developed a range of sensing technology that enables quick and extremely cost-effective remote condition and fault monitoring of key assets in the railway.

Built around the innovative Multi-Sensor product, the Measure and Detect system can be used to monitor a range of rail infrastructure conditions including wheel flats, bogie hunting, stress free temperature, core rail temperature, rail and bridge strain, and ground disturbance.



Pandrol Training Academy

Our dedicated welding training centres both in Raismes, France and Worskop, UK, offer world-class expertise, with dedicated training areas and digital training tools. We support specialists with a comprehensive training package including: aluminothermic welding, arc welding repair, and JIC safety training.

The Pandrol Training Academies work closely with railway operators to ensure that the Academy delivers fully accredited training for each country. The Raismes centre is SNCF accredited, EN 14730-2 and Qualiopi compliant. It has recently been validated and recognized by the Deutsche Bahn and Swiss Federal Railways (CFF), the UK centre is approved by Network Rail.



After-sales

Pandrol After-sales service supports you during the entire lifespan of your Pandrol products, helping to maximize their efficiency and longevity in the field.

We provide on-track services as required, as well as delivering spare parts to support the repair of your equipment.

Additionally, our on-site after-sales service includes diagnosis, refurbishment and calibration by factory trained and certified technicians to make your equipment last longer.



Index

11111004	A frame CR57 Crane rail	13
11111006	A frame CR57 Fastclip®	13
11111003	A frame CR57 Grooved rail	13
11111002	A frame CR61 Universal	13
11131009	Alignement beam BA240	13
48402030	Angle grinder Ø 230	30
11335018	Angled cutting disc Ø 230 x 10 mm	30
47901021	Angled cutting disc Ø 230 x 4 mm	30
48402027	Battery LiHD 18V 8,0Ah	35
14312024	Battery operated Cup-stone angle Grinder Ø 115	30
11335030	Blades - Grooved rail	24
11335018	Blades - Type 32 for Vignole rail	24
11335019	Blades - Type 36 for Vignole rail	24
11335024	Blades - Type 40 for Vignole rail	24
11335022	Blades - Type 45 for Vignole rail	24
11335023	Blades - Type 48 for Vignole rail	24
48402033	Charger battery LiHD 18V 8,0Ah	35
On demand	Clip Driver CD100	7
On demand	Clip Driver CD200 IQ	7
14312004	Cup-stone angle grinder Ø 108	30
14312003	Cup-stone angle grinder Ø 115	30
14312005	Cup-stone angle grinder Ø 90	30
47902004	Flap wheel Ø 165 x 50 mm	30
47901025	Flat disc Ø 230 x 3 mm	30
AGRIN001	Grinder - Alpha mobile grinder	27
14391003	Grinder - DR40 rail cleaner	28
14321013	Grinder - MFB flexible shaft wheelbarrow	29
14321108	Grinder - MFR flexible shaft track-cart	29
14352007	Grinder - RPLE light profile	28
47901006	Grinding stone Ø 115 x 50 x 50 mm	30
47901009	Grinding stone Ø 150 x 40 x 50 mm	30
47901005	Grinding stone Ø 90 x 40 x 50 mm	30
47901032	Grinding stone with round edge Ø 203 x 20 x 18 mm	30
14312023	Groove Straight grinder Ø203	30
39980001	Handle for hot and risers cutters	24
33910001	Hot cutter w/o handle	24
82632504	Ignition kit – 14.4V battery	18
82632505	Ignition kit - Battery Charger	18
82632502	Ignition kit - Box of 10 Starters	18
82632509	Ignition kit - Starter Handle	18
82632506	Ignition kit - Startwel® Suitcase	18
48401109	Mallet with fiber handle	24
47902003	Metallic brush Ø 120 mm	30
NA	Pandrol Connect	17
TME00005	Power carrier HP500	33
29411003	Power unit electric - GEE500 with frame	35
19411002	Power unit electric GEE500 B on wheelbarrow	35
11211020	Preheater - GP 40 TE Petrol	17
11211019	Preheater - GP 40 TP Propane gas	17
SC00B473	Preheater - HFP 36V for Grooved rail w charger	17
S000B473	Preheater - HFP 36V for Grooved rail w/o charger	17
SC00A473	Preheater - HFP 36V for Vignole rail w charger	17
S000A473	Preheater - HFP 36V for Vignole rail w/o charger	17
47901041	Rail saw - cutting disc Alox 356 mm	9
47901034	Rail saw - cutting disc Alox 356 mm bore 22.2 mm	10

47901045	Rail saw - cutting disc Ceramic 356 mm bore 25.4 mm	10
47901028	Rail saw - cutting disc Zirconia 305 mm bore 22.2 mm	10
47901044	Rail saw - cutting disc Zirconia 356 mm bore 25.4 mm	10
47901042	Rail saw - cutting disc Zirconia 406 mm bore 25.4 mm	10
14221038	Rail saw - H355 Universal bore 22.2 mm	9
14221032	Rail saw - H355 Universal bore 25.4 mm	9
14221037	Rail saw - H355 Vignol bore 22.2 mm	9
14221031	Rail saw - H355 Vignol bore 25.4 mm	9
24221090	Rail saw - support arm 2.5 Burbach	9
24221041	Rail saw - support arm 2.5 Guiding rail	9
24221087	Rail saw - support arm 2.5 MRS	9
24221040	Rail saw - support arm 2.5 Track rail	9
24221044	Rail saw - support arm 2.5 Universal	9
24221002	Rail saw - support arm 2.5 Vignol	9
21121062	Rail stressor - hydraulic hand pump	15
21121020	Rail stressor - hydraulic unit 580 bar	15
11121010	Rail stressor - pressure release tool	15
11121004	Rail stressor - set of ajustable tie rodes - length 1.20 m	15
11121005	Rail stressor - set of ajustable tie rodes - length 1.80 m	15
21121043	Rail stressor - set of hoses	15
11121003	Rail stressor - set of tie rodes - length 1.20 m	15
11121002	Rail stressor - set of tie rodes - length 1.80 m	15
21121021	Rail stressor with ball connectors TR75	15
33910002	Risers cutter w/o handle	24
On demand	Safety barrier	5
11334018	Shearing machine - Compact-Shear B-M-VIR	21
11332001	Shearing machine - EGH1 Narrow Hydraulic Vignole rail	22
11332002	Shearing machine - EGH2 Narrow Hydraulic Vignole rail	22
11332006	Shearing machine - EGH2 RAG Wide Hydraulic Grooved rail	22
11332006 11334010	Shearing machine - EGH2 RAG Wide Hydraulic Grooved rail Shearing machine - EME1 narrow electric	22 21
	<u>·</u>	
11334010	Shearing machine - EME1 narrow electric	21
11334010 11334004	Shearing machine - EME1 narrow electric Shearing machine - EPM2 wide hydraulic	21 21
11334010 11334004 19123021	Shearing machine - EME1 narrow electric Shearing machine - EPM2 wide hydraulic Straight edge 0,5 m bevelled - RB500	21 21 14
11334010 11334004 19123021 19123023 19123024 19123020	Shearing machine - EME1 narrow electric Shearing machine - EPM2 wide hydraulic Straight edge 0,5 m bevelled - RB500 Straight edge 0,7 m bevelled - RB700 Straight edge 1,0 m Straight edge 1,0 m bevelled - RB1000	21 21 14 14
11334010 11334004 19123021 19123023 19123024	Shearing machine - EME1 narrow electric Shearing machine - EPM2 wide hydraulic Straight edge 0,5 m bevelled - RB500 Straight edge 0,7 m bevelled - RB700 Straight edge 1,0 m	21 21 14 14 14
11334010 11334004 19123021 19123023 19123024 19123020	Shearing machine - EME1 narrow electric Shearing machine - EPM2 wide hydraulic Straight edge 0,5 m bevelled - RB500 Straight edge 0,7 m bevelled - RB700 Straight edge 1,0 m Straight edge 1,0 m bevelled - RB1000 Straight edge 1,0 m bevelled large handle -	21 21 14 14 14 14
11334010 11334004 19123021 19123023 19123024 19123020 19123014	Shearing machine - EME1 narrow electric Shearing machine - EPM2 wide hydraulic Straight edge 0,5 m bevelled - RB500 Straight edge 0,7 m bevelled - RB700 Straight edge 1,0 m Straight edge 1,0 m bevelled - RB1000 Straight edge 1,0 m bevelled large handle - Bevelled-Edge 1000	21 21 14 14 14 14 14
11334010 11334004 19123021 19123023 19123024 19123020 19123014	Shearing machine - EME1 narrow electric Shearing machine - EPM2 wide hydraulic Straight edge 0,5 m bevelled - RB500 Straight edge 0,7 m bevelled - RB700 Straight edge 1,0 m Straight edge 1,0 m bevelled - RB1000 Straight edge 1,0 m bevelled large handle - Bevelled-Edge 1000 Straight edge 1,0 m magnetic - RAP1000	21 21 14 14 14 14 14 14
11334010 11334004 19123021 19123023 19123024 19123020 19123014 19123022 14312028	Shearing machine - EME1 narrow electric Shearing machine - EPM2 wide hydraulic Straight edge 0,5 m bevelled - RB500 Straight edge 0,7 m bevelled - RB700 Straight edge 1,0 m Straight edge 1,0 m bevelled - RB1000 Straight edge 1,0 m bevelled large handle - Bevelled-Edge 1000 Straight edge 1,0 m magnetic - RAP1000 Tangential Straight Grinder Ø175	21 21 14 14 14 14 14 14 30
11334010 11334004 19123021 19123023 19123024 19123020 19123014 19123022 14312028 47901037	Shearing machine - EME1 narrow electric Shearing machine - EPM2 wide hydraulic Straight edge 0,5 m bevelled - RB500 Straight edge 0,7 m bevelled - RB700 Straight edge 1,0 m Straight edge 1,0 m bevelled - RB1000 Straight edge 1,0 m bevelled large handle - Bevelled-Edge 1000 Straight edge 1,0 m magnetic - RAP1000 Tangential Straight Grinder Ø175 Tangentiel wheel Ø 175 x 25 mm	21 21 14 14 14 14 14 14 30 30
11334010 11334004 19123021 19123023 19123024 19123020 19123014 19123022 14312028 47901037	Shearing machine - EME1 narrow electric Shearing machine - EPM2 wide hydraulic Straight edge 0,5 m bevelled - RB500 Straight edge 0,7 m bevelled - RB700 Straight edge 1,0 m Straight edge 1,0 m bevelled - RB1000 Straight edge 1,0 m bevelled large handle - Bevelled-Edge 1000 Straight edge 1,0 m magnetic - RAP1000 Tangential Straight Grinder Ø175 Tangentiel wheel Ø 175 x 25 mm Trolley PLO1 1000 kg	21 21 14 14 14 14 14 14 30 30 33
11334010 11334004 19123021 19123023 19123024 19123020 19123014 19123022 14312028 47901037 12111014 12111020	Shearing machine - EME1 narrow electric Shearing machine - EPM2 wide hydraulic Straight edge 0,5 m bevelled - RB500 Straight edge 0,7 m bevelled - RB700 Straight edge 1,0 m Straight edge 1,0 m bevelled - RB1000 Straight edge 1,0 m bevelled - RB1000 Straight edge 1,0 m bevelled large handle - Bevelled-Edge 1000 Straight edge 1,0 m magnetic - RAP1000 Tangential Straight Grinder Ø175 Tangentiel wheel Ø 175 x 25 mm Trolley PLO1 1000 kg Trolley PLO1.5 1500 kg	21 21 14 14 14 14 14 30 30 33 33
11334010 11334004 19123021 19123023 19123024 19123020 19123014 19123022 14312028 47901037 12111014 12111020 TSV00012	Shearing machine - EME1 narrow electric Shearing machine - EPM2 wide hydraulic Straight edge 0,5 m bevelled - RB500 Straight edge 0,7 m bevelled - RB700 Straight edge 1,0 m Straight edge 1,0 m bevelled - RB1000 Straight edge 1,0 m bevelled large handle - Bevelled-Edge 1000 Straight edge 1,0 m magnetic - RAP1000 Tangential Straight Grinder Ø175 Tangentiel wheel Ø 175 x 25 mm Trolley PLO1 1000 kg Trolley PLO1.5 1500 kg Umbrella	21 21 14 14 14 14 14 30 30 33 33 5
11334010 11334004 119123021 19123023 19123024 19123020 19123014 19123022 14312028 47901037 12111014 12111020 TSV00012 TSV00008 48801002	Shearing machine - EME1 narrow electric Shearing machine - EPM2 wide hydraulic Straight edge 0,5 m bevelled - RB500 Straight edge 0,7 m bevelled - RB700 Straight edge 1,0 m Straight edge 1,0 m bevelled - RB1000 Straight edge 1,0 m bevelled - RB1000 Straight edge 1,0 m bevelled large handle - Bevelled-Edge 1000 Straight edge 1,0 m magnetic - RAP1000 Tangential Straight Grinder Ø175 Tangentiel wheel Ø 175 x 25 mm Trolley PLO1 1000 kg Trolley PLO1.5 1500 kg Umbrella Welder gaiter	21 21 14 14 14 14 14 30 30 33 33 5
11334010 11334004 119123021 19123023 19123024 19123024 19123014 19123022 14312028 47901037 12111014 12111020 TSV000012 TSV00008 48801002 TSV00005	Shearing machine - EME1 narrow electric Shearing machine - EPM2 wide hydraulic Straight edge 0,5 m bevelled - RB500 Straight edge 0,7 m bevelled - RB700 Straight edge 1,0 m Straight edge 1,0 m bevelled - RB1000 Straight edge 1,0 m bevelled large handle - Bevelled-Edge 1000 Straight edge 1,0 m magnetic - RAP1000 Tangential Straight Grinder Ø175 Tangentiel wheel Ø 175 x 25 mm Trolley PLO1 1000 kg Trolley PLO1.5 1500 kg Umbrella Welder gaiter Welder gloves	21 21 14 14 14 14 14 30 30 33 5 5 5
11334010 11334004 19123021 19123023 19123024 19123020 19123014 19123022 14312028 47901037 12111014 12111020 TSV00012 TSV00008 48801002 TSV00005 On demand	Shearing machine - EME1 narrow electric Shearing machine - EPM2 wide hydraulic Straight edge 0,5 m bevelled - RB500 Straight edge 0,7 m bevelled - RB700 Straight edge 1,0 m Straight edge 1,0 m bevelled - RB1000 Straight edge 1,0 m bevelled large handle - Bevelled-Edge 1000 Straight edge 1,0 m magnetic - RAP1000 Tangential Straight Grinder Ø175 Tangentiel wheel Ø 175 x 25 mm Trolley PLO1 1000 kg Trolley PLO1.5 1500 kg Umbrella Welder gaiter Welder gloves Welder Overall	21 21 14 14 14 14 14 30 30 33 33 5 5 5
11334010 11334004 19123021 19123023 19123024 19123020 19123014 19123022 14312028 47901037 12111014 12111020 TSV00012 TSV00008 48801002 TSV00005 On demand	Shearing machine - EME1 narrow electric Shearing machine - EPM2 wide hydraulic Straight edge 0,5 m bevelled - RB500 Straight edge 0,7 m bevelled - RB700 Straight edge 1,0 m Straight edge 1,0 m bevelled - RB1000 Straight edge 1,0 m bevelled large handle - Bevelled-Edge 1000 Straight edge 1,0 m magnetic - RAP1000 Tangential Straight Grinder Ø175 Tangentiel wheel Ø 175 x 25 mm Trolley PLO1 1000 kg Trolley PLO1.5 1500 kg Umbrella Welder gaiter Welder gloves Welder Overall Welding Crane rail - APR	21 21 14 14 14 14 14 30 30 33 5 5 5 5
11334010 11334004 19123021 19123023 19123024 19123020 19123014 19123022 14312028 47901037 12111014 12111020 TSV00012 TSV00008 48801002 TSV00005 On demand On demand	Shearing machine - EME1 narrow electric Shearing machine - EPM2 wide hydraulic Straight edge 0,5 m bevelled - RB500 Straight edge 0,7 m bevelled - RB700 Straight edge 1,0 m Straight edge 1,0 m bevelled - RB1000 Straight edge 1,0 m bevelled large handle - Bevelled-Edge 1000 Straight edge 1,0 m magnetic - RAP1000 Tangential Straight Grinder Ø175 Tangentiel wheel Ø 175 x 25 mm Trolley PLO1 1000 kg Trolley PLO1.5 1500 kg Umbrella Welder gaiter Welder gloves Welder Overall Welding Crane rail - APR	21 21 14 14 14 14 14 30 30 33 33 5 5 5 5 19
11334010 11334004 119123021 19123023 19123024 19123020 19123014 19123022 14312028 47901037 12111014 12111020 TSV00008 48801002 TSV00005 On demand 0n demand 48802004 On demand	Shearing machine - EME1 narrow electric Shearing machine - EPM2 wide hydraulic Straight edge 0,5 m bevelled - RB500 Straight edge 0,7 m bevelled - RB700 Straight edge 1,0 m Straight edge 1,0 m bevelled - RB1000 Straight edge 1,0 m bevelled large handle - Bevelled-Edge 1000 Straight edge 1,0 m magnetic - RAP1000 Tangential Straight Grinder Ø175 Tangentiel wheel Ø 175 x 25 mm Trolley PLO1 1000 kg Trolley PLO1.5 1500 kg Umbrella Welder gaiter Welder gloves Welder Overall Welding Crane rail - APR Welding Grane rail - APR	21 21 14 14 14 14 14 30 30 33 33 5 5 5 5 19 19
11334010 11334004 19123021 19123023 19123024 19123020 19123014 19123022 14312028 47901037 12111014 12111020 TSV000012 TSV000012 TSV00005 On demand 48802004 On demand On demand	Shearing machine - EME1 narrow electric Shearing machine - EPM2 wide hydraulic Straight edge 0,5 m bevelled - RB500 Straight edge 0,7 m bevelled - RB700 Straight edge 1,0 m Straight edge 1,0 m bevelled - RB1000 Straight edge 1,0 m bevelled large handle - Bevelled-Edge 1000 Straight edge 1,0 m magnetic - RAP1000 Tangential Straight Grinder Ø175 Tangentiel wheel Ø 175 x 25 mm Trolley PLO1 1000 kg Trolley PLO15 1500 kg Umbrella Welder gaiter Welder gloves Welder Overall Welding Crane rail - APR Welding Graoved rail - SRG	21 21 14 14 14 14 14 30 30 33 5 5 5 5 19 19
11334010 11334004 19123021 19123023 19123024 19123020 19123014 19123022 14312028 47901037 12111014 12111020 TSV000012 TSV000012 TSV00005 On demand 48802004 On demand On demand	Shearing machine - EME1 narrow electric Shearing machine - EPM2 wide hydraulic Straight edge 0,5 m bevelled - RB500 Straight edge 0,7 m bevelled - RB700 Straight edge 1,0 m Straight edge 1,0 m bevelled - RB1000 Straight edge 1,0 m bevelled large handle - Bevelled-Edge 1000 Straight edge 1,0 m magnetic - RAP1000 Tangential Straight Grinder Ø175 Tangential Straight Grinder Ø175 Tangentiel wheel Ø 175 x 25 mm Trolley PLO1 1000 kg Trolley PLO1.5 1500 kg Umbrella Welder gaiter Welder gloves Welder Overall Welding Crane rail - APR Welding Crane rail - APR Welding Grooved rail - SRG Welding Grooved rail - SRG	21 21 14 14 14 14 14 30 30 33 5 5 5 5 19 19 19
11334010 11334004 19123021 19123023 19123024 19123020 19123014 19123022 14312028 47901037 12111014 12111020 TSV00012 TSV00008 48801002 TSV00005 On demand On demand On demand On demand On demand On demand On demand	Shearing machine - EME1 narrow electric Shearing machine - EPM2 wide hydraulic Straight edge 0,5 m bevelled - RB500 Straight edge 0,7 m bevelled - RB700 Straight edge 1,0 m Straight edge 1,0 m bevelled - RB1000 Straight edge 1,0 m bevelled large handle - Bevelled-Edge 1000 Straight edge 1,0 m magnetic - RAP1000 Tangential Straight Grinder Ø175 Tangential Wheel Ø 175 x 25 mm Trolley PLO1 1000 kg Trolley PLO1.5 1500 kg Umbrella Welder gaiter Welder gloves Welder Overall Welding Crane rail - APR Welding Grooved rail - SRG Welding Grooved rail - SRG-N Welding Head Wash Repair - HWR	21 21 14 14 14 14 14 30 30 33 5 5 5 5 19 19 19

Partners in excellence

Contact your local team to discuss your requirements pandrol.com/contact

